

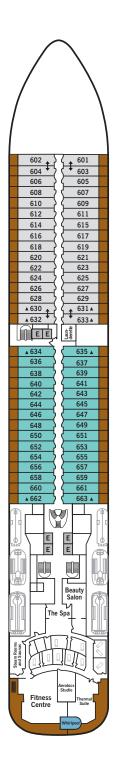
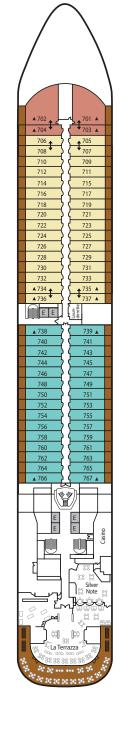
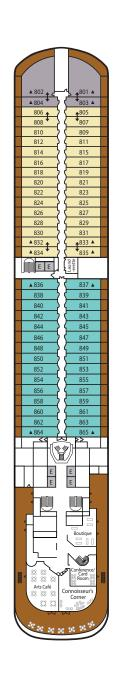
SILVER MUSE – Deck Plans

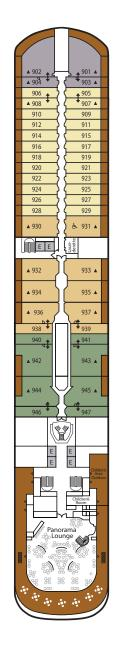


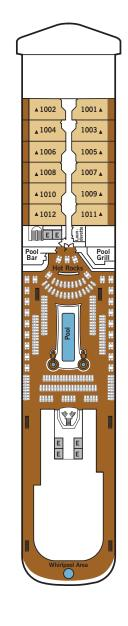


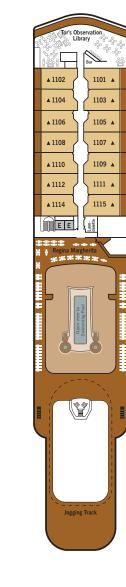












...............

SUITE CATEGORIES

manufactural attention of the later of the l

Owner's Suite)
Grand Suite)
Royal Suite)
Silver Suite)
Deluxe Veranda Suite)
Superior Veranda Suite	
Classic Veranda Suite)

SPECIFICATIONS

DECK 4

Atlantide Indochine Kabuki La Dame

by Relais & Châteaux

DECK 5

Reception/

Dolce Vita

L' Opera theatre

Cruise Consultant

Guest Relations Shore Concierge

DECK 6

The Spa at Silversea Beauty Salon The Fitness Centre

DECK 7

La Terrazza Silver Note The Casino

DECK 8

The Connoisseur's Corner Boutiques Arts Café Conference/ Card Room

DECK 9

The Panorama Lounge Children's Room & Outdoor Area

DECK 10

Pool Whirlpools Hot Rocks Pool Bar & Grill Whirlpool Area

DECK 11

Tor's Observation Library Regina Margherita Jogging Track

Suite diagrams shown are for illustration purposes only and may vary from actual square footage. Please refer to suite specifications for square footage.

SILVER MUSE – Suite Diagrams





OWNER'S SUITE

Available as a one-bedroom configuration or as a two-bedroom configuration (as illustrated)

ONE BEDROOM: 947-1055 SQ FT / 88-98 M² INCLUDING VERANDA (129 SQ FT / 12 M²)

TWO-BEDROOM: 1281-1389 SQ FT / 119-129 M² INCLUDING VERANDA (129 SQ FT / 12 M²)

- Large teak veranda with patio furniture and floor-to-ceiling glass doors; bedroom two has additional large picture window
- Living room with sitting area; bedroom two has additional sitting area
- Separate dining area
- Twin beds or king-sized bed; bedroom two has additional twin beds or queen-sized bed
- Marbled bathroom with double vanity, separate shower and full-sized bath, plus a powder room; bedroom two has additional marbled bathroom with shower
- Walk-in wardrobe(s) with personal safe
- Vanity table(s) with hair dryer
- Writing desk(s)
- One 55" / 140 cm and one 42" / 106 cm flat-screen HD TV in main suite. plus two 42" / 106 cm flat-screen HD TVs in bedroom two
- Interactive Media Library
- Illy® espresso machine
- Wall mounted mobile device chargers
- Direct-dial telephones





GRAND SUITE — DECK 8

Available as a one-bedroom configuration (as illustrated) or as two bedrooms by adjoining with a Veranda Suite.

ONE-BEDROOM: 1572 SQ FT / 146 M² INCLUDING VERANDA (570 SQ FT / 53 M²)

TWO-BEDROOM: 1970 SO FT / 183 M2 INCLUDING VERANDA (635 SQ FT / 59 M²)

- Two teak verandas with patio furniture and floor-to-ceiling glass doors; bedroom two has additional veranda
- Living room with convertible sofa to accommodate an additional guest
- Sitting area; bedroom two has additional sitting area
- Separate dining area
- Twin beds or king-sized bed; bedroom two has additional twin beds or queen-sized bed
- Marbled bathroom with double vanity, separate shower and full-sized bath, plus a powder room; bedroom two has additional marbled bathroom with full-sized bath
- Walk-in wardrobe(s) with personal safe
- Vanity table(s) with hair dryer
- Writing desk(s)
- One 55" / 140 cm and one 42" / 106 cm flat-screen HD TV in main suite. plus two 42" / 106 cm flat-screen HD TVs in bedroom two
- Interactive Media Library
- Illy® espresso machine
- Wall mounted mobile device chargers
- Direct-dial telephones



All suites feature:

GRAND SUITE — DECK 9

Available as a one-bedroom configuration or as a two bedroom configuration (as illustrated).

ONE-BEDROOM: 1475 SQ FT / 137 M² INCLUDING VERANDA (474 SQ FT / 44 M²)

TWO-BEDROOM: 1873 SO FT / 174 M2 INCLUDING VERANDA (538 SQ FT / 50 M²)

- Two teak verandas with patio furniture and floor-to-ceiling glass doors; bedroom two has additional veranda
- Living room with convertible sofa to accommodate an additional guest
- Sitting area; bedroom two has additional sitting area
- Separate dining area
- Twin beds or king-sized bed; bedroom two has additional twin beds or queen-sized bed
- Marbled bathroom with double vanity, separate shower and full-sized bath, plus a powder room; bedroom two has additional marbled bathroom with full-sized bath
- Walk-in wardrobe(s) with personal safe
- Vanity table(s) with hair dryer
- Writing desk(s)
- One 55" / 140 cm and one 42" / 106 cm flat-screen HD TV in main suite. plus two 42" / 106 cm flat-screen HD TVs in bedroom two
- Interactive Media Library
- Illy® espresso machine
- Wall mounted mobile device chargers
- Direct-dial telephones



ROYAL SUITE

• Butler service

• Refrigerator and bar setup

stocked with your preferences

Available as a one-bedroom configuration or as a two bedroom configuration (as illustrated).

ONE-BEDROOM: 1130 SQ FT / 105 M² INCLUDING VERANDA (129 SQ FT / 12 M²)

TWO-BEDROOM: 1528 SQ FT / 142 M² INCLUDING VERANDA (194 SQ FT / 18 M²)

- Large teak veranda with patio furniture and floor-to-ceiling glass doors; bedroom two has additional veranda
- Living room with convertible sofa to accommodate an additional guest
- Sitting area; bedroom two has additional sitting area
- Separate dining area
- Twin beds or king-sized bed; bedroom two has additional twin beds or queen-sized bed
- Marbled bathroom with double vanity, separate shower and full-sized bath, plus a powder room; bedroom two has additional marbled bathroom with full-sized bath
- Walk-in wardrobe(s) with personal safe
- Vanity table(s) with hair dryer
- Writing desk(s)
- One 55" / 140 cm and one 42" / 106 cm flat-screen HD TV in main suite. plus two 42" / 106 cm flat-screen HD TVs in bedroom two
- Interactive Media Library
- Illy® espresso machine
- Wall mounted mobile device chargers
- Direct-dial telephones



• Mattermoll® mattresses

and a choice of pillows

• Plush Etro® bathrobes

and slippers

SILVER SUITE

• Bvlgari® bath amenities, plus a

duvet covers

choice of other European brands

• Pratesi® fine bed linens and down

Available as a one-bedroom configuration (as illustrated) or as a two bedroom configuration.

ONE-BEDROOM: 786 SQ FT / 73 M² INCLUDING VERANDA (129 SQ FT / 12 M²)

TWO-BEDROOM: 1119 SQ FT / 104 M² INCLUDING VERANDA (129 SQ FT / 12 M²)

- Teak veranda with patio furniture and floor-to-ceiling glass doors
- Living room with convertible sofa to accommodate an additional quest
- Sitting area
- Separate dining area
- Twin beds or king-sized bed
- Marbled bathroom with double vanity. full-sized bath, separate shower: bedroom two has addional marbled bathroom with full-sized bath
- Walk-in wardrobe with personal safe
- Vanity table with hair dryer
- Writing desk
- Two 55" / 140 cm flat-screen HD TV in main suite, plus two 42" / 106 cm flat-screen HD TVs in bedroom two
- Interactive Media Library
- Wall mounted mobile device chargers
- Direct-dial telephone



• Personalised stationery, binoculars,

• Complimentary WiFi internet access

DELUXE VERANDA SUITE SUPERIOR VERANDA SUITE CLASSIC VERANDA SUITE

and umbrella

Some Veranda Suites accommodate three guests. Deluxe Verandas offer preferred central location with identical accommodations to Classic and Superior Verandas.

387 SQ FT / 36 M² INCLUDING VERANDA (64 SQ FT / 6 M²)

- Teak veranda with patio furniture and floor-to-ceiling glass doors
- Sitting area
- Twin beds or queen-sized bed
- Marbled bathroom with vanity. full-sized bath, separate shower
- Walk-in wardrobe with personal safe
- Vanity table with hair dryer
- Writing desk
- Two 42" / 106 cm flat-screen HD TVs
- Interactive Media Library
- Wall mounted mobile device chargers
- Direct-dial telephone









