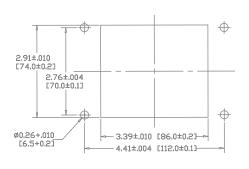
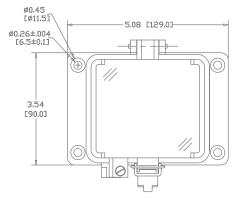
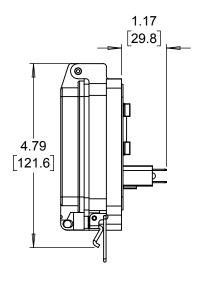


## PANEL CUTOUT







## NOTE:

- 1) REFER TO INSTALLATION INSTRUCTIONS TO ENSURE PROPER INSTALLATION.
- 2) ALWAYS FOLLOW YOUR LOCAL/FACILITY ELECTRICAL CODES AND PROCEDURES.
- 3) FOR DETAILED COMPONENT WIRING AND SPECIFICATIONS, REFER TO THE APPLICABLE DATA SHEETS.
- 4) COMPONENT LOCATIONS OUTLINED IN DRAWING ARE APPROXIMATE
- 5) FINISHED ASSEMBLIES MAY CARRY UL RECOGNIZED, CSA AND CE MARKINGS.

REFER TO PRODUCT FACEPLATE PDF OR STEP FILE FOR ACTUAL PRODUCT CONFORMITY AND LISTINGS OR CONSULT FACTORY.

