#### **BURGESS PEST MANAGEMENT PRESENTS**





# SPRING 2022 PEST GUIDEBOOK





WWW.BURGESSPEST.COM 508-587-4309





## **TABLE OF CONTENTS**

INTRODUCTION

SPRING CLEANING FOR PEST PREVENTION

TICK-BORNE DISEASES QUICK REFERENCE

TICK TOCK: LIFE CYCLE OF A TICK

FIGHT THE BITE:
MOSQUITO BITE PREVENTION

ABOUT MOSQUITO-BORNE DISEASES

DIY ANT CONTROL TIPS

FLYING ANT VS. TERMITE: KNOW THE DIFFERENCE

SIGNS OF A TERMITE INFESTATION















The last few weeks of winter in New England always seem to drag on forever, but we've finally made it. Spring is here, bringing the promise of more daylight hours and warmer weather. It's enough to make you jump for joy – and pests are doing the same.

While all four seasons present their own unique pest problems, spring is a particularly exciting one for some of the most annoying critters we see all year. Ants, termites, ticks, and mosquitoes, among others, waste no time *springing* into action when the snow melts – and in their frantic search for food and mates, often wind up right at your front door.

Although many common springtime pests are little more than a nuisance, some can damage your home and pose health risks. Put a stop to what's bugging you with Burgess Pest's Spring Pest Guidebook, because you've waited a long time to enjoy this season, and pests shouldn't be allowed to take that away from you.

As always, our team is here when you need us, all year long. Head to **burgesspest.com** or call **508-587-4309** for more information or to schedule a free estimate.



# SPRING CLEANING DOUBLE DUTY: PEST PREVENTION



**De-Clutter.** All that "stuff" we stash in attics, garages, & basements provides shelter, nesting material, & food.

Deny food. Pantry items & pet food should be stored in airtight containers. Clean up crumbs & spills promptly.





**Dry out.** Fix leaks & eliminate standing water inside & outside.

Patch it up. Make sure screens are intact & secure, windows & doors close completely, & seal any cracks & crevices.





**Get outside.** Clear up yard debris, trim shrubs & branches back from your home.



### TICK-BORNE DISEASES

### QUICK REFERENCE INFORMATION SHEET



### **DISEASES SPREAD BY TICKS IN** MASSACHUSETTS AND RHODE ISLAND



**Anaplasmosis** 

Powassan Virus

**Tularemia** 

#### PREVENTION CHECKLIST



Wear light-colored clothing to make ticks easier to spot



Wear pants, long sleeves, and tall socks whenever possible



**Use repellent** that is EPA-approved



Shower or bathe after spending time outdoors



in yards, trails and parks



Frequent body checks on yourself, children & pets

### WHERE TO CHECK **FOR TICKS**



### TICK TOCK: THE TICK LIFE CYCLE

The most common species of disease-spreading ticks go through four life stages: egg, larva, nymph, and adult.



# EGGS Adult females drop off their blood host after feeding through the spring to lay their eggs in protected areas. A well-fed female is capable of laying over

1,000 eggs at a time.

LARVAE
After hatching, six-legged
larvae begin searching
for a host to feed on.

NYMPH
After a good blood
meal, larvae drop off
the host and molt to
become the 8-legged
nymph. The nymph will
then wait for a second
host.

ADULT
The nymph molts once more to become an adult.
The adult finds another host to feed on. They will then reproduce in the fall, females overwintering until it's time to lay eggs in the spring.

### THE ENTIRE TICK LIFE CYCLE CAN TAKE

A FEW MONTHS



SEVERAL YEARS

TO COMPLETE

HOSTS OF CHOICE INCLUDE:









MICE / DEER / PEOPLE / PETS

PROTECT YOUR PAD FROM TICKS STARTING AT JUST



PER MONTH FOR A STANDALONE PLAN

## FIGHT THE BITE

Tips for preventing mosquito bites & reducing your risk of mosquito-borne diseases





Avoid being outdoors during dawn & dusk



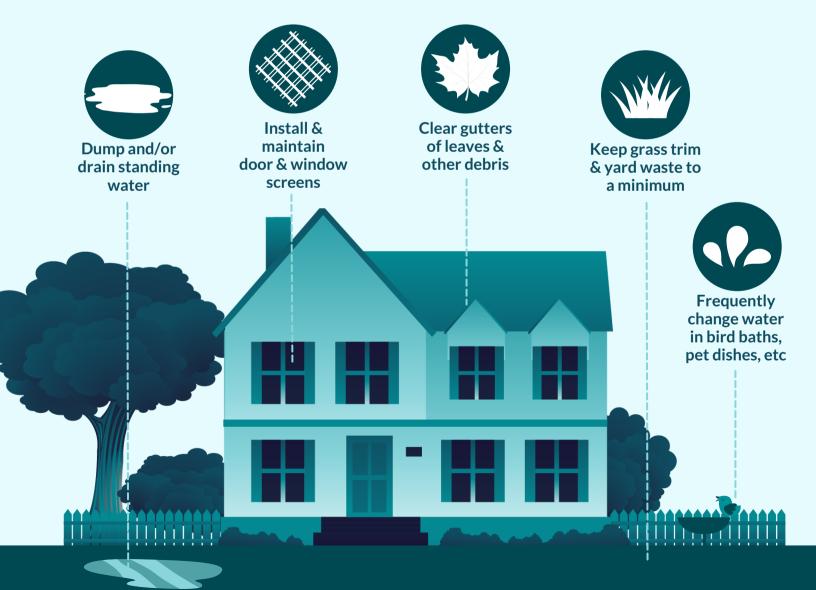
Wear protective clothing when outdoors



Use EPA-approved insect repellents

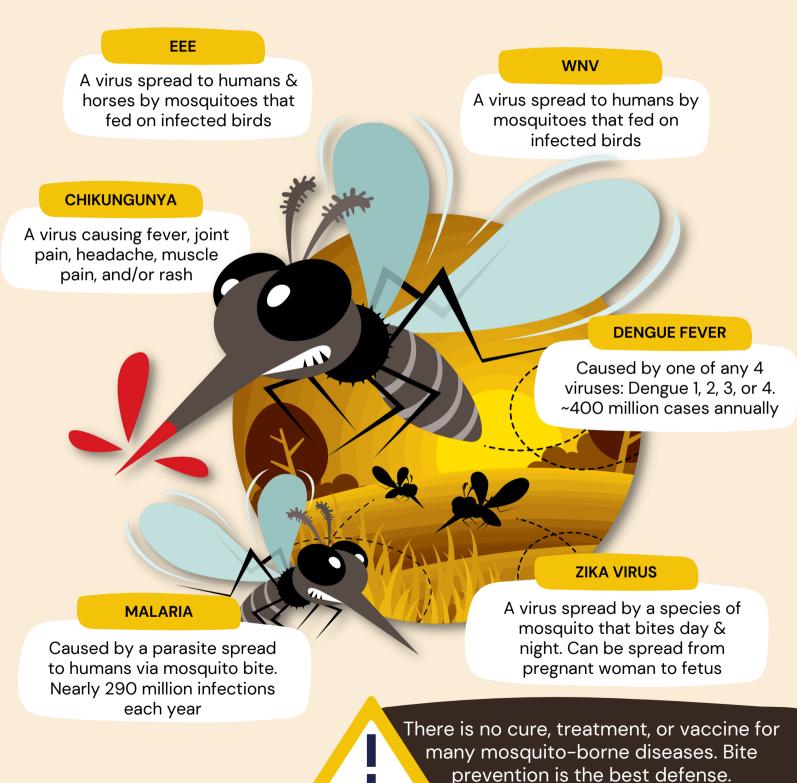


Mosquito-proof your home



## ABOUT MOSQUITO-BORNE DISEASES

Small insect, BIG problems: Mosquitoes are considered the world's deadliest "animal" due to the number of diseases they can spread to humans.



# ANT CONTROL TIPS





## WHERE YOU'LL SEE THEM

## WHAT'S ATTRACTING THEM



## DIY PREVENTION





Keep Clean Regularly wipe down countertops & sweep or vacuum floors



Seal Food Store food in tightly sealed containers

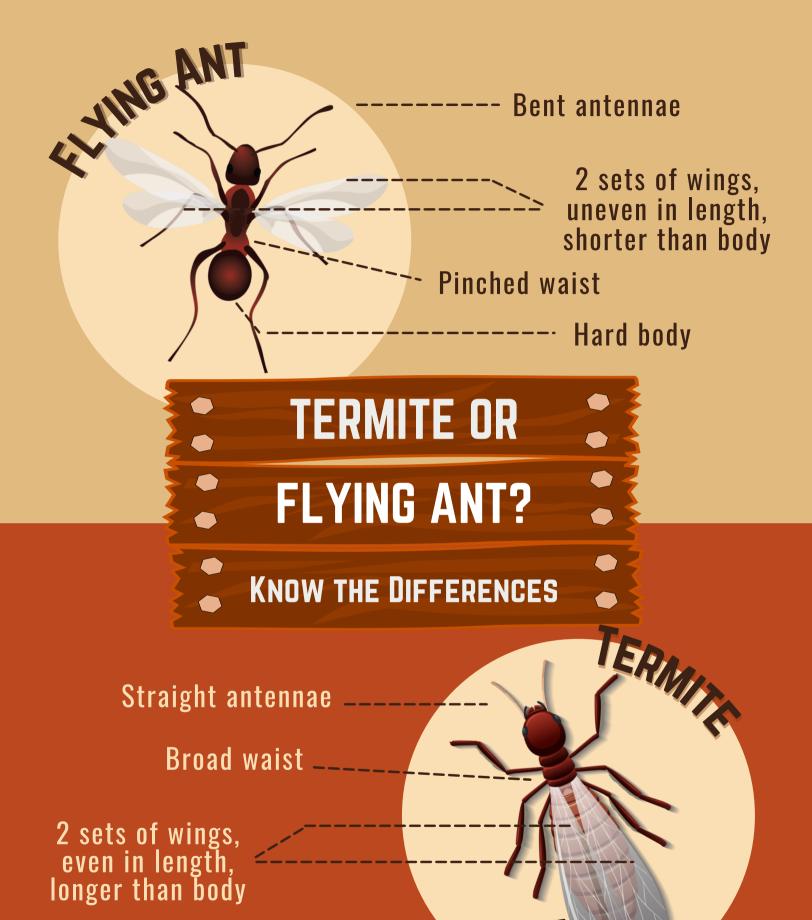


Remove Water Sources Check for plumbing leaks or standing water



Deny Access Seal cracks & crevices in foundation, openings around windows & doors







Soft body

# SIGNS OF A TERMITE INFESTATION



# TERMITE HOT SPOTS IN YOUR HOME

- Dead trees or stumps
- 2. Inside walls
- 3. Perimeter of home & mulch beds
- 4. Beneath foundation
- 5. Basement





