

# RBE OPHTHALMIC ORDERING GUIDE FOR VBA

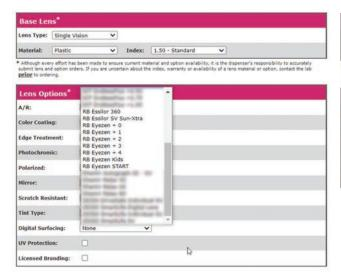
The process for ordering Ray-Ban® Authentic Essilor® Edition lenses through the VBA Provider Portal will be much like ordering any other pair of glasses, aside from a few changes.

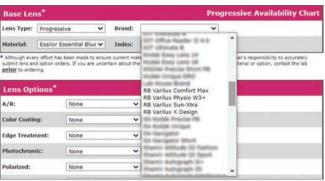
- For Ray-Ban Authentic Essilor Special Edition clear lenses, please make sure you have selected an RB Varilux®/ RB Eyezen®/
  RB Essilor 360 design with the appropriate material that includes Essential Blue Series® along with an RB Crizal®
  treatment.
- All Ray-Ban Authentic Essilor Special Edition complete pair solutions are only available with an approved Ray-Ban frame.

### **BASE LENS:**

Once RB Authentic Ordering is selected for *Lens Ordering Type*, choose the Single Vision or Progressive RB Lens Design in the *Lens Type* drop down. For ophthalmic lenses, there are 3 Single Vision lens designs and 3 Progressive lens designs.

RB Single Vision Lens designs are listed in *Digital Surfacing*, RB Progressive lens designs are listed in *Brand*. All Ray-Ban Authentic Essilor Special Edition Lens Designs will start with RB. This designation lets the system/lab know you are ordering a complete pair.

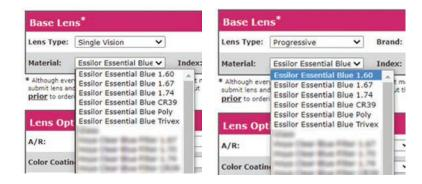






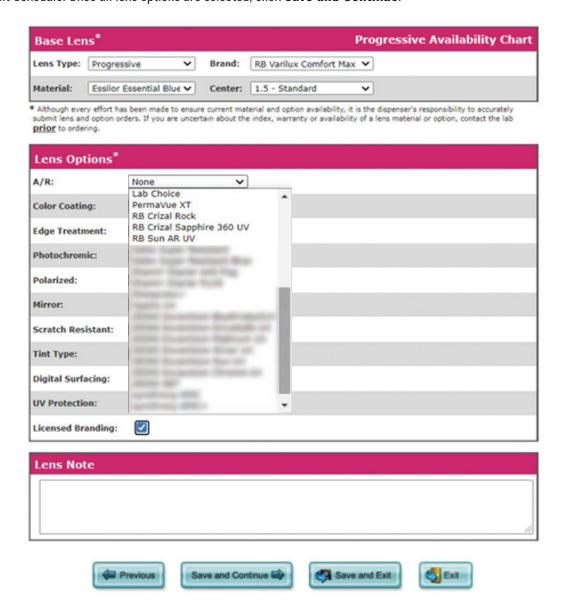
#### LENS MATERIAL:

Once the Base Lens is chosen, choose the *Material* for your complete pair. All Ray-Ban Authentic Essilor Special Edition Ophthalmic lenses have Essential Blue Series<sup>®</sup>. This will need to be charged on all PALs unless Transitions<sup>®</sup> is selected. Essential Blue Series is standard with Eyezen<sup>®</sup> lenses and will not require a separate patient charge.



#### LENS OPTIONS:

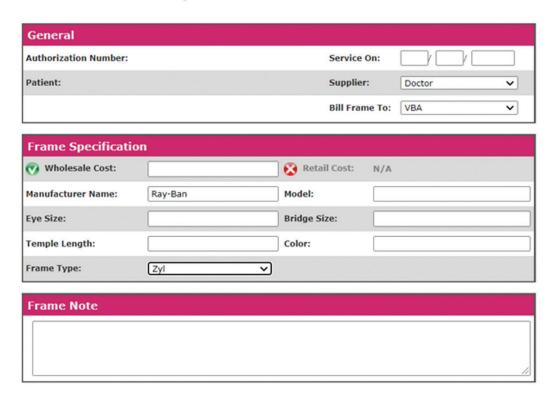
This section must be completed to get Ray-Ban Authentic Essilor Special Edition complete pairs. The first *Lens Option* to select for RBE Ophthalmic should be the A/R. Select from **RB Crizal® Rock™** and **RB Crizal Sapphire UV™**. <u>ALL</u> Ray-Ban Authentic Essilor Edition ophthalmic lenses require one of the two to be selected. Next, select any additional options such *Photochromic* for Transitions®. Lastly, select the *Licensed Branding* box to include **RB Authentic Etching**. To determine patient out-of-pocket charges for RB Authentic Etching, please reference *PLANO* on the prior authorization and *Licensed Branding* on the VBA Plan Rate and Limit Schedule. Once all lens options are selected, click **Save and Continue**.



#### FRAMES:

You will choose doctor supplied frame for all Ray-Ban Authentic orders. Enter new frame information, frame measurements, and select the frame type. Be sure to remember for Ray-Ban Authentic, the frame must be a new frame, and clear/Transitions lenses are only available in ophthalmic (Vista) frames. Ophthalmic frames are designated with Rx in the model name. Enter the information for the Ray-Ban frame the patient has selected as well as the UPC code in the *Frame Note*.

Frame - Order Entry Wizard



With over 1,400 lens and Ray-Ban frame combinations, there are a few Ray-Ban frame compatibility reminders when ordering a complete pair of Ray-Ban Authentic Essilor Special Edition:

- Ray-Ban Authentic complete pair is only available with Ray-Ban® frames.
- For the best indoor experience, only clear lenses will be included with a Vista/Ophthalmic Ray-Ban frame

For a complete list of frame compatibility options, you can check on the my.luxottica.com portal

## **RBE SUN** ORDERING GUIDE FOR VBA

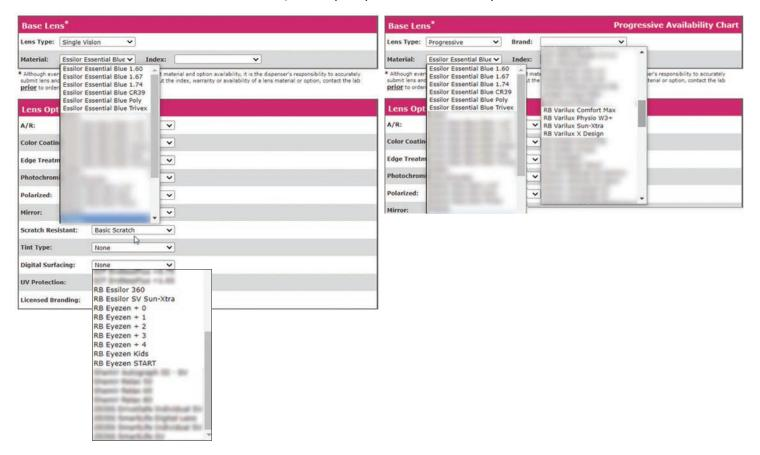
The process for ordering Ray-Ban® Authentic Essilor® Edition lenses through the VBA Provider Portal will be much like ordering any other pair of glasses, aside from a few changes.

- For Ray-Ban Authentic Essilor Special Edition sun lenses there are only 2 lens choices, **RB Varilux® Sun-Xtra** or **RB SV Sun-Xtra**. with the appropriate material along with the **RB Sun AR UV** backside AR treatment.
- All Ray-Ban Authentic Essilor Special Edition complete pair solutions are only available with an approved Ray-Ban frame.

#### **BASE LENS:**

Once RB Authentic Ordering is selected for *Lens Ordering Type*, choose the appropriate RB Sun Lens Design from the *Lens Brand* drop down. All Ray-Ban Authentic Essilor Special Edition Lens Designs will start with RB. This designation lets the system/lab know you are ordering a complete pair.

Next, select from the available lens materials for your complete pair in the *Material* drop down.

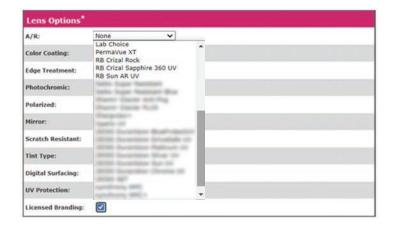




## **LENS OPTIONS:**

**RB Sun AR UV** is required on ALL Ray-Ban Authentic Sun lenses and <u>MUST</u> be selected. Select the *Licensed Branding* box to include **RB Authentic Etching**. These selections must be completed to get Ray-Ban Authentic Essilor Special Edition complete pairs.

To determine patient out-of-pocket charges for RB Authentic Etching please reference *PLANO* on the prior authorization and *Licensed Branding* on the VBA Plan Rate and Limit Schedule.



Ray-Ban Authentic Essilor Special Edition lenses are available in a wide range of colors & treatments. For Non-Polarized options, select from the *Tint Type* drop down. For Polarized & Chromance options, select from the *Polarized* drop down. Chromance is charged as three separate components: *Chromance Color Enhancement*, *Polarization* and *Mirror*. For ease of ordering, Chromance components are combined in the *Polarized* drop down. To determine the patient's coverage refer to the prior authorization. Use the VBA Plan Rate and Limit Schedule to calculate out-of-pocket costs. For Chromance Color Enhancement, reference *PLANO* on the prior authorization. See examples below:

