

Double Your O2C Productivity Through Deep Dive Analytics

Ganadeep Rey Patlolla

Director, Finance Transformation (Customer Value)



Let's Have A Short Live Survey



Point your smartphone camera to the QR code and follow on-screen prompts to register your votes





slido



Are you using any out-of-the-box reporting tools for order to cash?

(i) Start presenting to display the poll results on this slide.

slido



Does your current reporting approach provide you a real-time visibility into the day-to-day operations of our department?

(i) Start presenting to display the poll results on this slide.

slido



Have you introduced new KPIs after incorporating HighRadius automation solutions?

① Start presenting to display the poll results on this slide.

Top Questions that A/R Leaders Are Concerned About

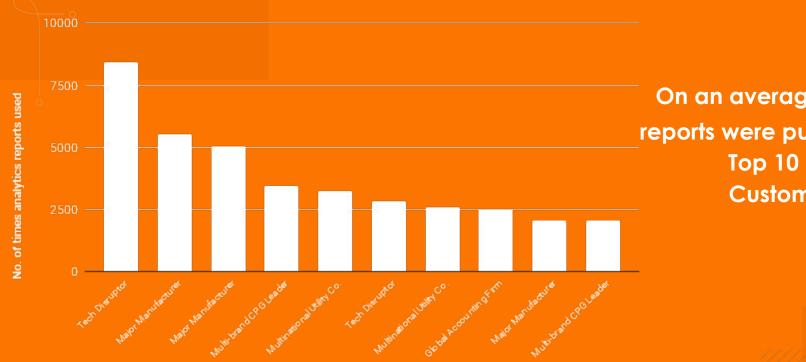




- Are my collectors productive enough?
- What does my deductions aging look like?
- Are my deductions being handled in the most efficient way?
- How is my hit rate? Is there an improvement from before we were using automation and now?

HighRadius Analytics Module Includes Reports and Dashboards That Helps You Get the Answers to All these Questions

Top HighRadius Customers Using Analytics



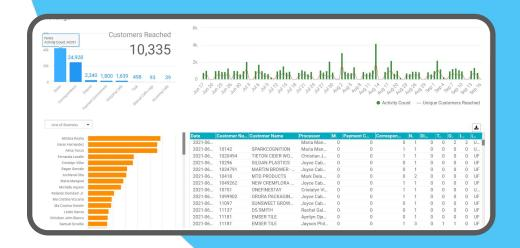
On an average, 4000+ reports were pulled out by Top 10 HighRadius **Customers in 2021**

Top 10 accounts using Analytics



Top Three Dashboards Used by HighRadius Customers

- 1. Cash App Hit Rate Analysis Dashboard
- 2. Collections Activity Analysis Dashboard
- 3. Deduction Aging Analysis Dashboard



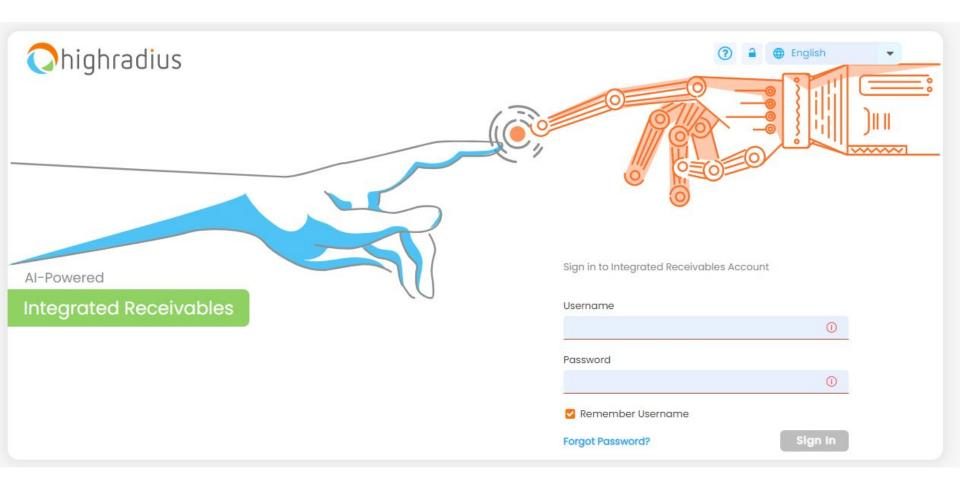




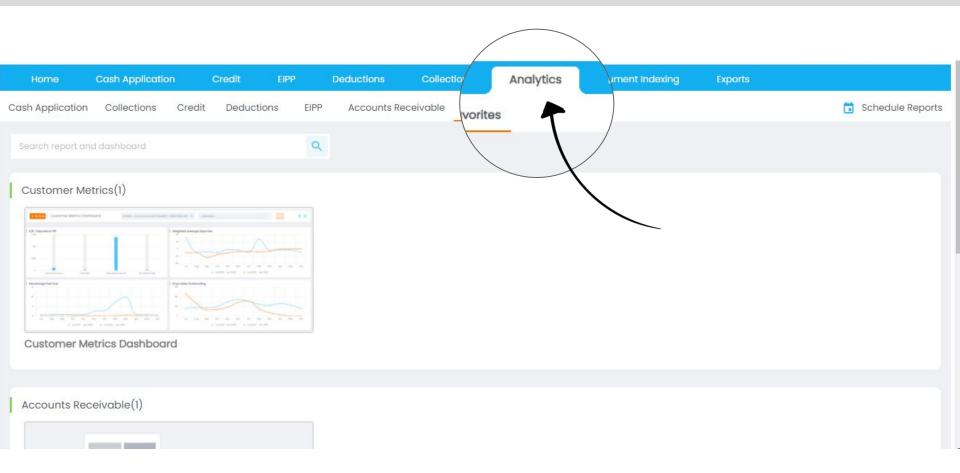




Enter Your Login Credentials



Select the Analytics Tab



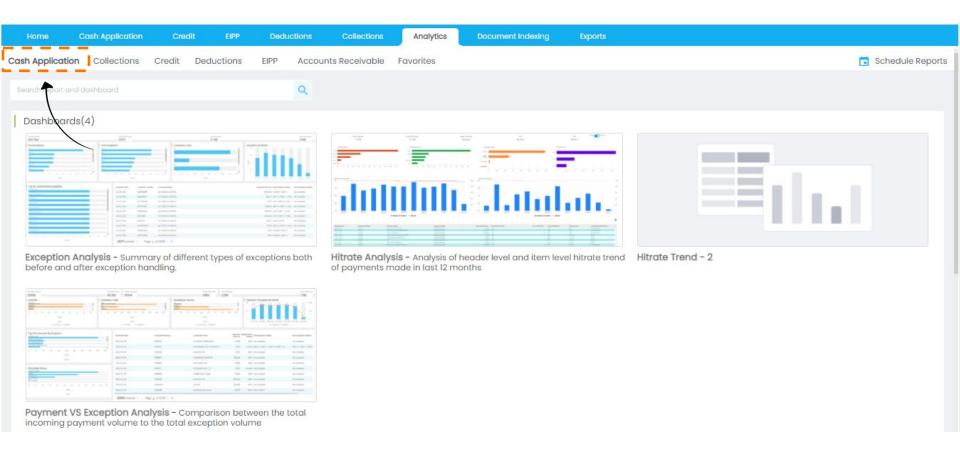


Add Key Reporting Dashboards to Your Favorites

| Home | Cash Application | | Credit | EIPP | | Deductions | Collect | tions | Analytics | Document Indexing | Exports |
|------------------|------------------|--------|----------|------|------|-------------|-----------|-----------|-----------|-------------------|---------|
| Cash Application | Collections | Credit | Deductio | ns | EIPP | Accounts Re | eceivable | Favorites | _ | | |
| | | | | | | | | | | 7////// | J |

Chighradius

360 Degree View Of The Cash Application Operations

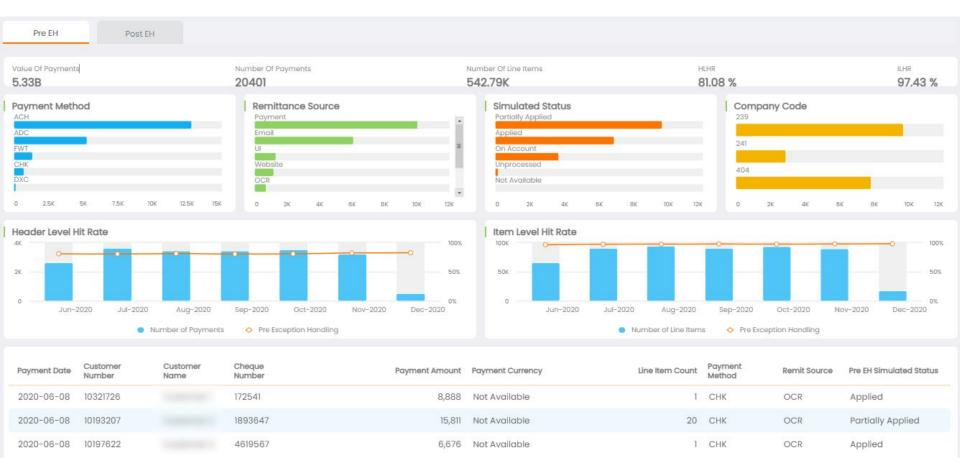






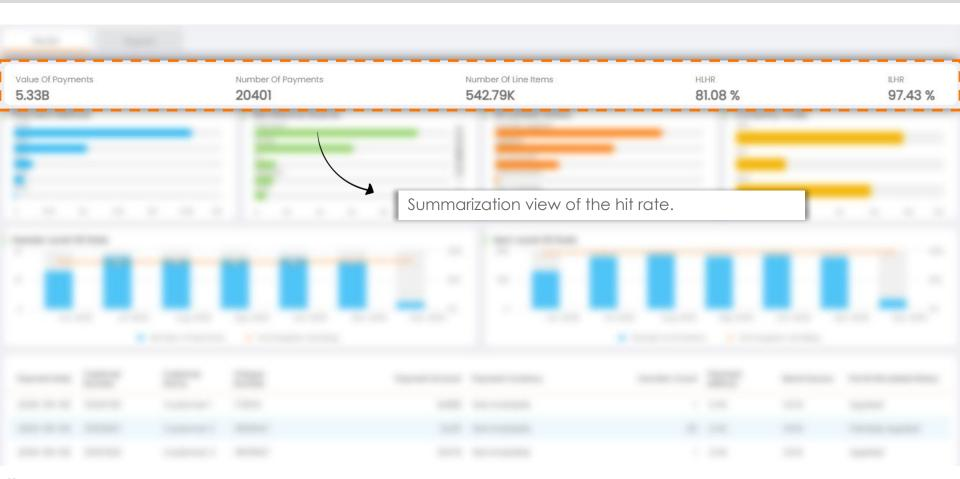
Hit Rate Analysis Dashboard

Hit Rate Analysis Dashboard Overview





Aggregate Tiles





Cross Filters



What does it contain?

Multiple filter options to view hitrates based on Payment Methods, Remittance sources, simulated status or company code

Why you need this dashboard?

To compare the hit rates between payment method, remittance source, simulated status and company code



High Level Visibility Into the Payment Aggregations



What does it contain?

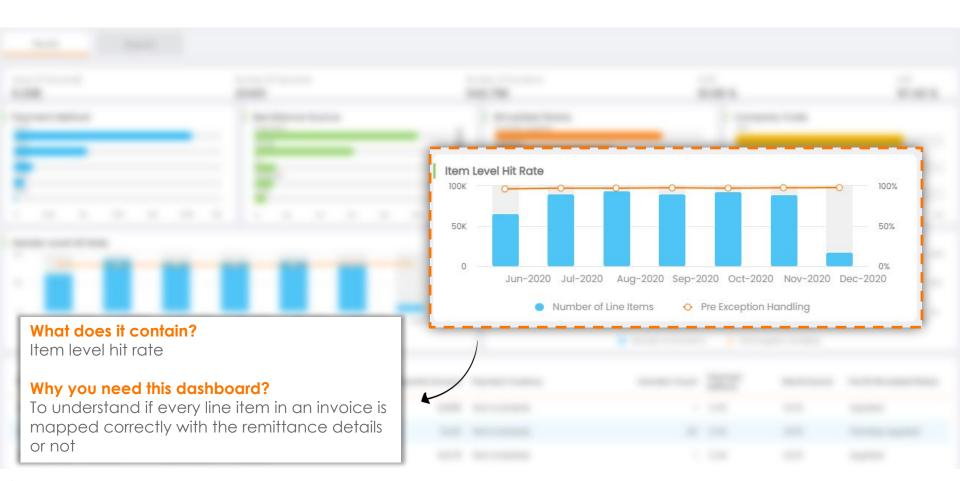
Header level hit rate

Why you need this dashboard?

To identify if some or all the invoices related to a particular payment is identified.



Drilled Down Visibility into Every Line Item in an Invoice





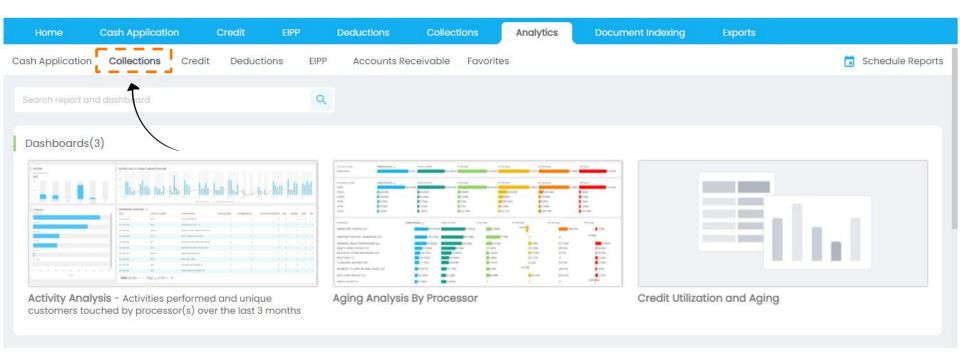


Schedule a Report to be Emailed to You Later





360 Degree View Of The Collections Operations

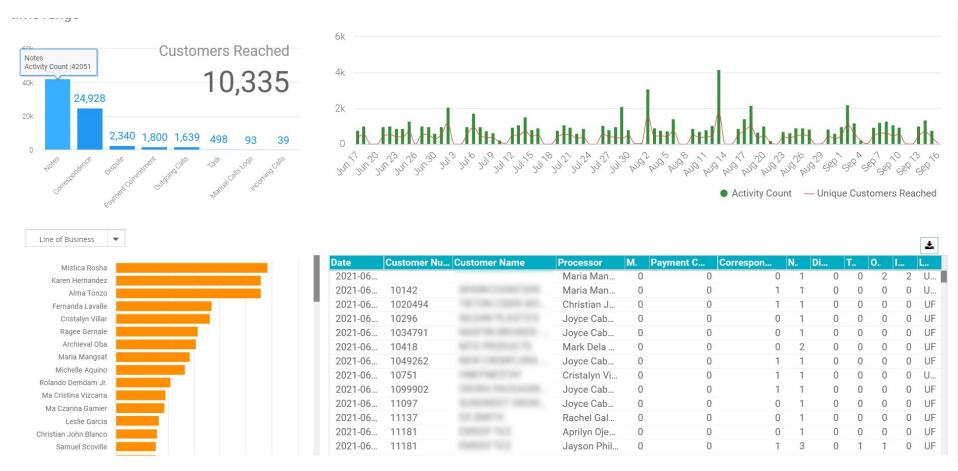




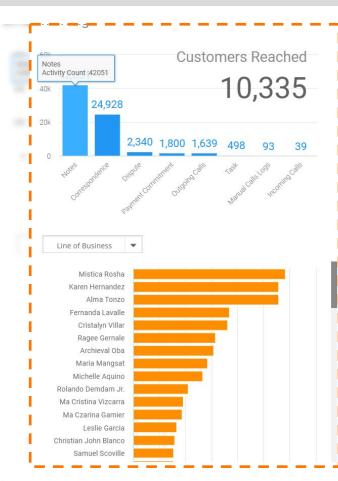
| Martine | Mart

Activity Analysis - Activities performed and unique customers touched by processor(s) over the last 3 months

Activity Analysis Dashboard





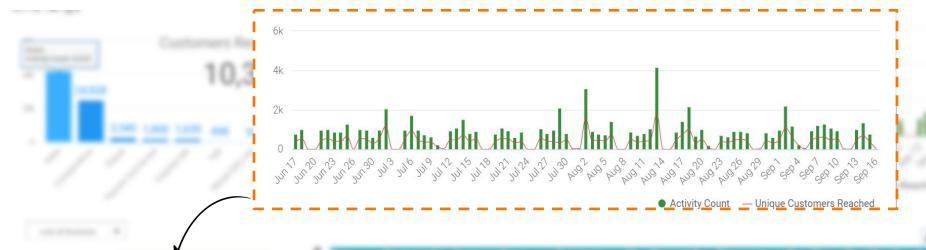


What does it contain?

Different action items taken up by individual collectors

Why you need this dashboard?

- Visibility into each of the action items created by collectors
- To identify if you have any training or performance issues
- Understand the additional requirements that your team needs to perform better



What does it contain?

Trend of collectors activity activity in the past 90 days in relation to the unique customers reached/touched

Why you need this dashboard?

- To compare the collectors worklist with any other day in the past.
- To analyze and change the way the collector takes up the activities

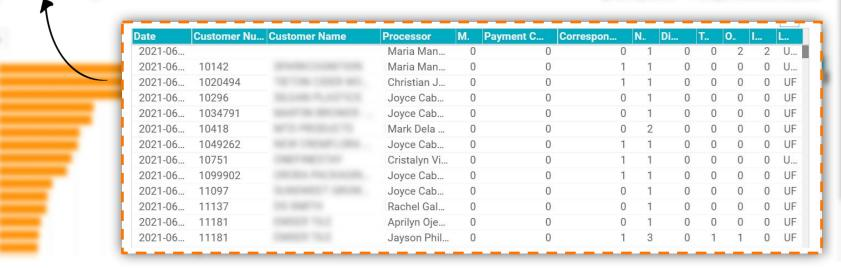


What does it contain?

Which customers have been reached out and through which medium on a daily basis

Why you need this dashboard?

To have a drilled down visibility on the details of all the customers being reached out





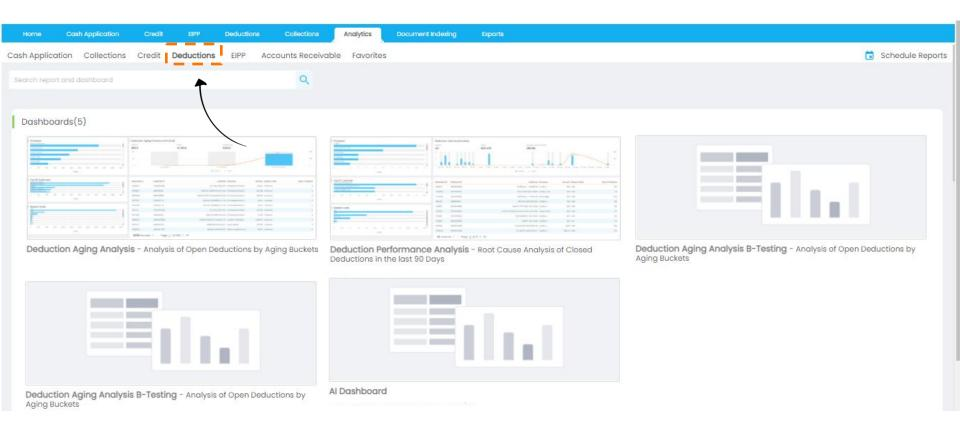


Go to User Administration & Add Analytics as The Default Tab





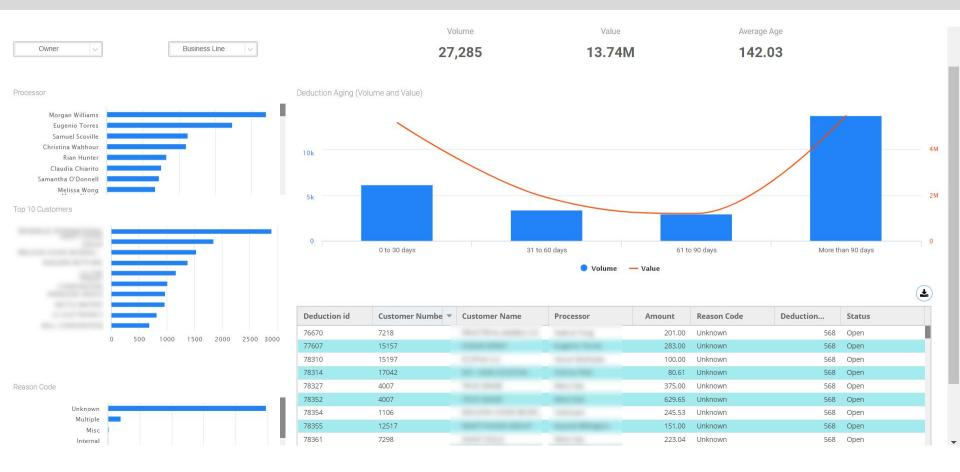
360 Degree View of The Deduction Operations



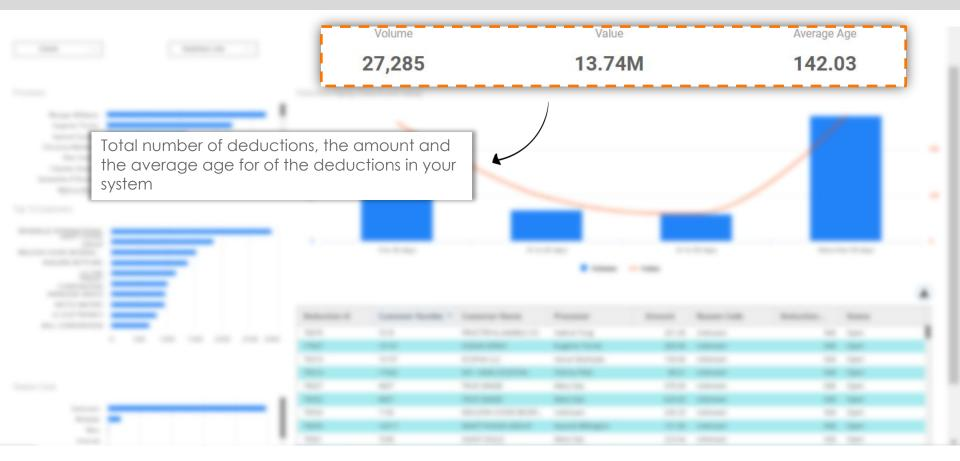




Deduction Aging Analysis Dashboard







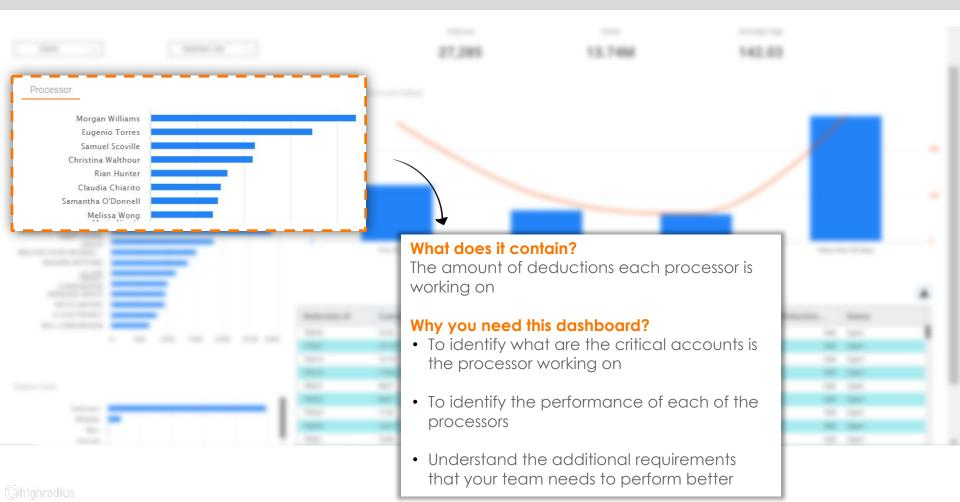


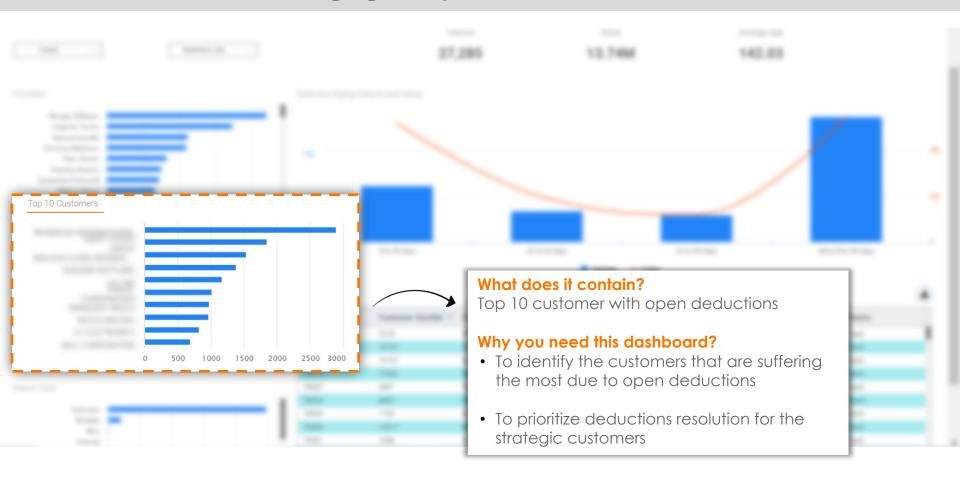


Total amount and the total number of deductions in different aging buckets

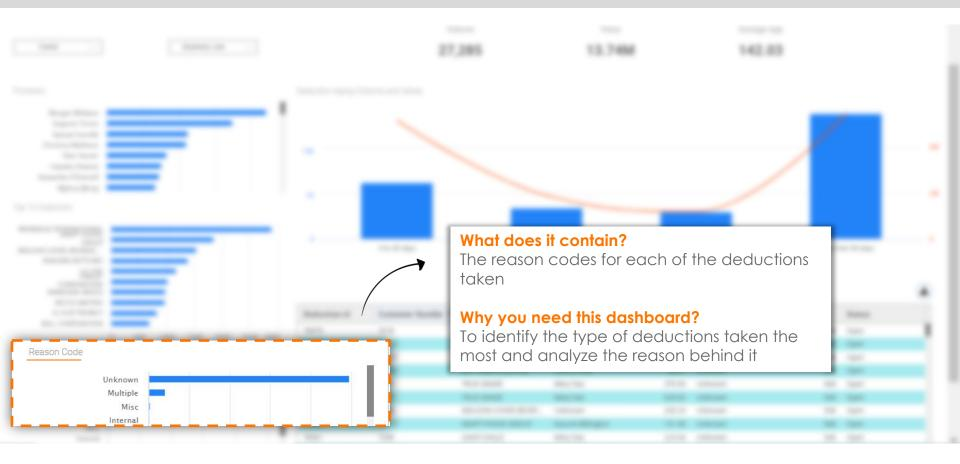
Why you need this dashboard?

To identify how is your deduction portfolio looking?





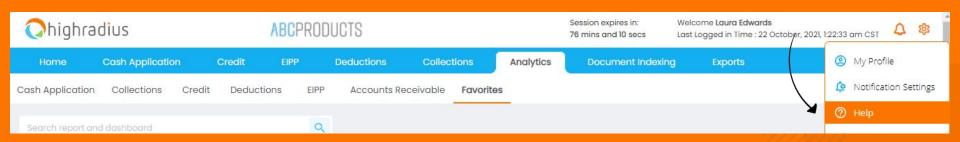








Go to the Online Help Portal for Analytics User Guide





Online Help Portal



Integrated Receivables

Treasury Management

HRC Platform

Release Notes

Video Tutorials

User Manuals

Integrated Receivables

Integrated Receivables comprises the following products:

- > Autonomous Receivables
- > Cash Applications Cloud
- > Claims POD Automation
- > Collections Cloud
- > Credit Cloud
- > Deductions Cloud
- > EIPP Cloud- Customer
- > EIPP Cloud- Merchant
- > Online Credit Application
- >> Remote Deposit Capture

HRC Platform

Highradius Platform comprises the following products:

- > radiusOne Buyer
- > radiusOne Supplier
- Analytics



Online Help Portal



Integrated Receivables

Treasury Management

HRC Platform

Release Notes

1 D

Video Tutorials

HRC Platform

Analytics

Viewing Reports

Viewing Dashboards

Managing Scheduled Reports

Cash Application

Collections

Credit

Deductions

Electronic Invoice Presentment and Payment

POD & Claims

Accounts Receivables

ANALYTICS OVERVIEW



» Reports User manuals for available dashboards and

chedul reports and other how-tos

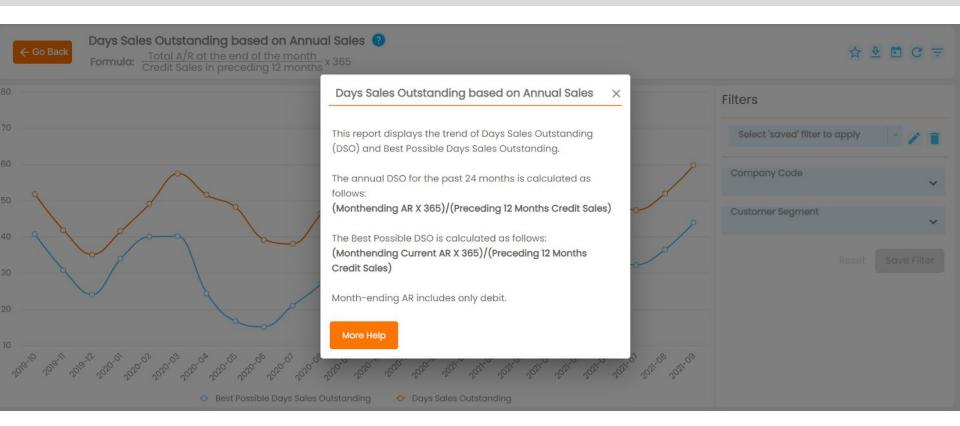
The Analytics platform compiles a wide range of information and represents the data graphically. This allows you to analyze the various activities taking place in your account. With Analytics, you can find critical information compiled at one place in the form of reports and dashboards. You can use the information in the reports to monitor trends over a period of time and take action as required to improve performances.

Clicking the Analytics tab takes you to the Favorites page by default.





User Manual Within the Dashboard





Summarizing The Pro Tips



- Pro Tip 1: Add Key Reporting Dashboards to Your Favorites



Pro Tip 2: Schedule a Report to be Emailed to You Later




- Pro Tip 3: Go to User Administration & Add Analytics as The Default Tab



Pro Tip 4: Go to the Online Help Portal for Analytics User Guide













Record to Report Suite Offering for

Finance & Accounting Operations

Autonomous

ACCOUNTING

- → Achieve 40% reduction in month-end close time
- → Get 90% auto-certification of account reconciliations every month
- → Enable Continuous Accounting through Al-Powered Anomalies Detection
- → Eliminate Excel through ERP integration and Connected Workspaces



To Know More, Visit the

Tech Stations

Do You Want to Learn More About the HighRadius Analytics Module?

- A. Yes, connect me to an Expert
- B. Yes, send me some materials for research purpose
- C. No, no at the moment



How Can I Register My Vote Through the Whova App?

